Optimum flexural strength of binary blended concrete in presence SiO_2 nanoparticles as nanofillers and with palm oil clinker aggregates

Farzad Soleymani

Department of Metallurgical Engineering, Payame Noor University, P.O. 19395-4697, Tehran, Iran. E-mail: farzad.soleymani52@yahoo.com

Abstract: Malaysia is the largest producer and exporter of palm oil in the world. However the palm oil refineries also produce tones of waste products known as palm oil clinker or POC. POC is normally disposed of in landfill or incinerated, incurring costs and causing negative environmental impact, such as pollution. Therefore the appropriate use of POC can help preserve the environment from undesirable effects, while at the same time contributes to cost reduction for the palm oil industry. Flexural strength of SiO₂ nanoparticle blended cementitious composite cured in saturated limewater have been optimized. SiO₂ nanoparticles with partial replacement of cement by 0.5, 1.0, 1.5 and 2.0 weight percent have been used as reinforcement. To determine the strength of cement pastes, the specimens were cured in two different media (water and saturated limewater) for 7, 28 and 90 days. The results showed that SiO₂ nanoparticles could improve the mechanical properties of concrete. It has been obtained that curing in saturated limewater for 28 days and afterwards in water until 90 days, produces more strengthened cementitious composite than those cured only in water or saturated limewater for 90 days. Excess Ca(OH)₂ crystals which forms after 28 days when the specimens cured limewater reduces the effect of C-S-H gels which form until the 90 days hence negatively impacts the mechanical properties of the specimens. On the other hand, curing the specimens in water after 28 days produces more C-S-H gel results in a cementitious composite with higher strength.

[Farzad Soleymani. Optimum flexural strength of binary blended concrete in presence SiO₂ nanoparticles as nanofillers and with palm oil clinker aggregates. Journal of American Science 2012; 8(4):426-431]. (ISSN: 1545-1003). http://www.americanscience.org.. (ISSN: 1545-1003). 56

Key words: SiO₂ nanoparticle; flexural strength; palm oil clinker; lightweight concrete; curing medium; optimal strength.

1. Introduction

POC produced in the boiler when the burning process of husk fiber and shell of palm oil. This burning process is the phase to generate the energy in order to generate the plant boiler in palm oil mill. According to Tay (1991) about 20 % by weight of ash and other residues (i.e. clinker) are produced after the burning process. The clinker turned as abundance of the factory compared to ash. Researches in palm oil industry had been discovered the uses of the palm oil fuel ash (POFA) either as commercial construction material or as fertilizer for the palm oil plant. Also, the ashes turn to potential usage as a detergent. Less of research of POC caused a large amounts of untreated waste and finally contribute of contaminate land, water and air.

There are several reports on incorporation of nanoparticles in NVCs which most of them have focused on using SiO₂ nanoparticles [1-10] and TiO₂ nanoparticles [11, 12]. There are a few studies on incorporating nano-Fe₂O₃ [13], nano-Al₂O₃ [14], and nanoclay particles [15, 16]. Additionally, a limited number of investigations are dealing with the manufacture of nanosized cement particles and the development of nanobinders [17]. Previously, a series of works [18-25] has been conducted on cementitious composites by adding different nanoparticles

evaluating the mechanical properties of the composites. Nanoparticles can act as heterogeneous nuclei for cement pastes, further accelerating cement hydration because of their high reactivity, as nanoreinforcement, and as nano-filler, densifying the microstructure, thereby, leading to a reduced porosity. The most significant issue for all nanoparticles is that of effective dispersion.

SiO₂ nanoparticles have been found to improve concrete strength [11, 12, 26], to increase resistance to water permeability [27], and to help control the leaching of calcium [28], which is closely associated with various types of concrete degradation. SiO₂ nanoparticles, in addition, have been shown to promote the hydration reactions of C₃S as a result of the large and highly reactive surface of the nanoparticles [10, 29]. SiO₂ nanoparticles have been found to be more efficient in enhancing strength than silica fume [30, 31]. Adding 10% SiO₂ nanoparticles with dispersing agents has been observed to increase the flexural strength of cementitious composites at 28 days by as much as 26%, compared to only a 10% increase with adding 15% silica fume [10]. Even the addition of small amounts of SiO₂ nanoparticles has been observed to increase the strength results in improving the 28 day flexural strength by 10% and flexural strength by 25% [2]. However, these results

depend on the production route and conditions of synthesis of SiO_2 nanoparticles (e.g., molar ratios of the reagents, the type of reaction media, and duration of the reaction for the sol–gel method) and that dispersion of SiO_2 nanoparticles in the paste plays an important role. SiO_2 nanoparticles not only behaved as nanofiller to improve the microstructure but also as an activator to accelerate pozzolanic reactions [30].

In this work, the influence of nano-SiO₂ on

flexural strength, flexural strength and split tensile strength binary blended cementitious composite cured in water and saturated limewater for different ages has been investigated. The optimum replacement level of SiO₂ nanoparticles has been determined in different curing media has been obtained and the method for achieving the optimum strength using a combination of two curing media has been discussed.

Table 1. Chemical and physical properties of Portland cement (Wt. %)

Material	S_1O_2	Al_2O_3	Fe_2O_3	CaO	MgO	SO_3	Na ₂ O	K_2O	Loss on ignition	
Cement	21.89	5.3	3.34	53.27	6.45	3.67	0.18	0.98	3.21	
Specific gravity: 1.7 g/cm ³										

Table 2. The properties of nano- SiO_2							
Diameter (nm)	Surface Volume ratio (m ² /g)	Density (g/cm ³)	Purity (%)				
15 ± 3	160 ± 12	< 0.14	>99.9				

Table 3. Mixture proportion of nano-SiO₂ particles blended concretes

Sample designation

nano-SiO₂ particles

Quantities (kg/m³)

		Cement	S ₁ O ₂ nanoparticles
C0 (control)	0	450	0
N1	0.5	447.75	2.25
N2	1.0	445.50	4.50
N3	1.5	443.25	6.75
N4	2.0	441.00	9.00
***	1: 1 5 0:0.3	60.40 1.400.1 / 3 1	

Water to binder [cement + nano-SiO₂] ratio of 0.40, sand 492 kg/m³, and aggregate 1148 kg/m³

2. Materials and Methods

Ordinary Portland Cement (OPC) conforming to ASTM C150 [32] standard was used as received. The chemical and physical properties of the cement are shown in Table 1. The nanoparticle size distribution pattern of the used OPC has been illustrated in Fig. 1.

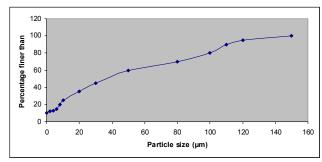


Fig.1. Particles distribution pattern of ordinary Portland cement.

 ${
m SiO_2}$ nanoparticles with average particle size of 15 nm and 45 m²/g Blaine fineness producing from Suzhou Fuer Import & Export Trade Co., Ltd was used as received. The properties of ${
m SiO_2}$ nanoparticles are shown in Table 2. Scanning electron micrographs (SEM) and powder X-ray diffraction (XRD) diagrams of ${
m SiO_2}$ nanoparticles are shown in Figs. 2 and 3.




Fig. 2. SEM micrograph of SiO₂ nanoparticles.

Table 4.	Flevural	strenoth	of nano-	SiO ₂ n	article	hlended	cement	mortars
i anie 4.	ricxurai	Suchgin	oi nano-	งเบา บ	allicie	Dienaea	Cement	mortars

	Flexural strength (MPa)					
Sample designation	nano-SiO ₂ particle (%)	7 days	28 days	90 days		
C0-W (control)	0	4.2	4.4	4.7		
N1-W	0.5	5.0	5.3	5.5		
N2-W	1.0	5.5	5.8	6.2		
N3-W	1.5	5.2	5.6	5.9		
N4-W	2.0	4.8	5.0	5.2		
C0-LW (control)	0	4.0	4.1	4.2		
N1-LW	0.5	5.3	5.9	6.0		
N2-LW	1.0	6.0	6.5	6.6		
N3-LW	1.5	6.4	6.8	6.8		
N4-LW	2.0	6.9	7.2	7.3		
C0-LW-W (control)	0	4.0	4.1	4.3		
N1-LW-W	0.5	5.3	5.9	6.4		
N2-LW-W	1.0	6.0	6.5	6.9		
N3-LW-W	1.5	6.4	6.8	7.5		
N4-LW-W	2.0	6.9	7.2	8.1		

Water to binder [cement + nano-SiO₂] ratio of 0.40

W denotes the specimens cured in water and LW denotes to those cured in saturated limewater

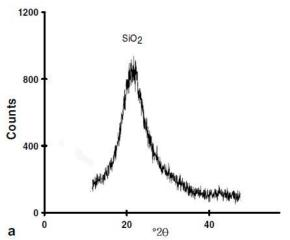


Fig. 3. XRD analysis of SiO₂ nanoparticles.

The clinkers forms are usually flaky and irregular with rough and spiky broken edges. The POC for this study was collected from a palm oil mill factory located at Kahang, Kluang. To ensure a better bonding with the clay, the clinker has been ground to powder form before combined together with clay and cement.

Two series of mixtures were prepared in the laboratory trials. Series C0 mixtures were prepared as control specimens. The control mixtures were made of natural aggregates, cement and water. Series N were prepared with different contents of nano-SiO₂ particles with average particle size of 15 nm. The mixtures were prepared with the cement replacement of 0.5%, 1.0%, 1.5% and 2.0% by weight. The water to binder ratio for all mixtures was set at 0.40. The aggregates for the mixtures consisted of a combination of crushed basalt and of fine sand, with the sand percentage of 30% by weight. The binder content of all mixtures was 450 kg/m³. The proportions of the mixtures are presented in Table 3.

Series N mixtures were prepared by mixing the course aggregates, fine aggregates and powder materials (cement and nano-SiO₂ particles) in a laboratory concrete drum mixer. The powder material in the series C0 mixtures was only cement. They were mixed in dry condition for two minutes, and for another three minutes after adding the water. Cubes with 200 mm \times 50 mm \times 50 mm edges for flexural strength were cast and compacted in two layers on a vibrating table, where each layer was vibrated for 10 s [33]. The moulds were covered with polyethylene sheets and moistened for 24 h. Then the specimens were demoulded and cured in water (N-W series) and saturated limewater (N-LW series) at a temperature of 20° C prior to test days. The strength tests of the concrete samples were determined at 7, 28 and 90 days. A series of the specimens were cured in saturated limewater for 28 days and then cured in water until 90 days (N-LW-W series) after casting and then were tested.

Flexural strength of nano-SiO₂ particles blended cement concrete cubes was determined as per ASTM C 293 [34] after 7, 28 and 90 days of moisture curing. Tests were carried out on triplicate specimens and average flexural strength values were obtained.

For thermogravimetric analysis (TGA), A Netzsch model STA 409 simultaneous thermal analyzer equipped with a Data Acquisition System 414/1 programmer was used. Specimens which were cured for 90 days were heated from 100 to 650 $^{\circ}$ C, at a heating rate of 4 $^{\circ}$ C/min and in an inert N_2 atmosphere.

Scanning electron microscopy (SEM) investigation was conducted on a Hitachi apparatus. Secondary electron (SE) imaging was used to study the samples, which were prepared under conditions that ensured their subsequent viability for analytical purposes.

3. Results and discussion

3.1. Flexural strength

The flexural strength results of series C0-W and N-W mixtures are shown in Table 4. Comparison of the results from the 7, 28 and 90 days samples shows that the flexural strength increases with nano-SiO₂ particles up to 1.0% replacement (N2-W) and then it decreases, although the results of 2.0% replacement (N4-W) is still higher than those of the plain cement concrete (C0-W). It was shown that the use of 2.0% nano-SiO₂ particles in N-W series decreases the flexural strength to a value which is near to the control concrete. This may be due to the fact that the quantity of nano-SiO₂ particles (pozzolan) present in the mix is higher than the amount required to combine with the liberated lime during the process of hydration thus leading to excess silica leaching out and causing a deficiency in strength as it replaces part of the cementitious material but does not contribute to strength [36]. Also, it may be due to the defects generated in dispersion of nanoparticles that causes weak zones. The high enhancement of flexural strength in the N series blended concrete are due to the rapid consuming of Ca(OH)2 which was formed during hydration of Portland cement specially at early ages related to the high reactivity of nano-SiO₂ particles. As a consequence, the hydration of cement is accelerated and larger volumes of reaction products are formed. Also nano-SiO₂ particles recover the particle packing density of the blended cement, directing to a reduced volume of larger pores in the cement paste.

Table 4 also shows the flexural strength of C0-LW and N-LW series. The results show that the replacement of cement by SiO2 nanoparticles up to 2.0 Wt% (N4-LW) in N-LW series produces concrete with high strength with respect to N-LW concrete. By comparison the flexural strength results of C0-W and C0-LW series, it shows that after 7, 28 and 90 days of curing the concrete in the saturated limewater, the flexural strength of the C0-LW series is smaller than the corresponding strength of C0-W series. This may be due to more formation of crystalline Ca(OH)2 in the presence of limewater which reduces the flexural strength in C0-LW series with respect to C0-W series. On the other hand, the flexural strength of the N-LW series is more than those of N-W series. Lime reacts with water and produces Ca(OH)₂ which needs to form C-S-H gel. When SiO₂ nanoparticles react with Ca(OH)₂ produced from saturated limewater, the content of C-S-H gel is increased because of high free energy of nanoparticles which reduces significantly when reacts by Ca(OH)2. The flexural strength of N-W and N-LW series should be compared from two viewpoints. The first viewpoint is that the flexural strength of N-LW series increases

by partial replacement of cement with SiO₂ nanoparticles up to 2.0 wt% (N4-LW) while for N-W series it increases by partial replacement of cement with SiO₂ nanoparticles up to 1.0 wt% (N2-W) and then decreases. Once more this confirm the more C-S-H gel formation in the presence of saturated limewater in which the quantity of nano-SiO₂ particles (pozzolan) present in the mix is close to the amount required to combine with the liberated lime during the process of hydration thus leading to lesser silica leaching out with respect to the specimens cured in water. Second viewpoint is that the difference between flexural strengths of the N-W and N-LW series after 28 days of curing is relatively high while this difference in flexural strength after 90 days of curing is not high. This may be due to formation of crystalline Ca(OH)₂ in N-LW series after the 28 day causes reduction in flexural strength. In the other words, curing of the SiO₂ nanoparticles blended concrete in saturated limewater after 28 days is completely suitable to achieve high strength especially with high weight percent of nanoparticles.

3.2. Thermogravimetric analysis results

Table 5 shows the weight loss measured in the 100-650 °C range in which dehydration of the hydrated products occurred. The results show that after 90 days of curing, the loss in weight of the specimens is increased by increasing the nanoparticles content in concretes. This is more evident in N2-W and N4-LW series. This may be due to more formation of hydrated C-S-H gel in N2-W and N4-LW series.

Table 5. Weight loss (%) of the pastes in the range of 110-650 °C after 90 days of curing.

and 90 days of curing.					
Mixture	Total heat				
	kJ/kg				
C0-W (control)	12.2				
N1-W	11.7				
N2-W	11.9				
N3-W	11.8				
N4-W	11.6				
C0-LW (control)	12.7				
N1-LW	11.5				
N2-LW	11.2				
N3-LW	10.8				
N4-LW	10.5				

Water to binder [cement + nano-SiO₂] ratio of 0.40

W denotes the specimens cured in water and LW denotes to those cured in saturated limewater

4. Conclusions

The results show that the nano-SiO₂ particles blended concrete had significantly higher strength (flexural, split tensile and flexural strength) compared to that of the concrete without nano-SiO₂ particles. It is found that the cement could be advantageously replaced with nano-SiO₂ particles up to maximum limit of 2.0% with average particle sizes of 15 nm when the

specimens cured at saturated limewater for 28 days. The optimal level of nano-SiO $_2$ particles content was achieved with 1.0% replacement for the specimens cured in water 7, 28 and 90 days. The optimized strength of nanoparticles blended concrete was achieved by partial replacement of 2.0 wt% cement with SiO $_2$ nanoparticles which was cured for 28 days in saturated limewater and then in water until 90 days.

References

- Bjornstrom J, Martinelli A, Matic A, Borjesson L, Panas I. Accelerating effects of colloidal nano-silica for beneficial calcium-silicate hydrate formation in cement. Chem Phys Lett 2004;392(1-3):242-8.
- 2. Ji T. Preliminary study on the water permeability and microstructure of concrete incorporating nano-SiO2. Cem Concr Res 2005;35(10):1943–7.
- 3. Jo B-W, Kim C-H, Tae G-h, Park J-B. Characteristics of cement mortar with nano-SiO2 particles. Construct Build Mater 2007;21(6):1351–5.
- 4. Li H, Xiao H-g, Ou J-p. A study on mechanical and pressure-sensitive properties of cement mortar with nanophase materials. Cem Concr Res 2004;34(3):435–8.
- Li H, Zhang M-h, Ou J-p. Abrasion resistance of concrete containing nanoparticles for pavement. Wear 2006;260(11–12):1262–6.
- Qing Y, Zenan Z, Deyu K, Rongshen C. Influence of nano-SiO2 addition on properties of hardened cement paste as compared with silica fume. Construct Build Mater 2007;21(3):539–45.
- Lin KL, Chang WC, Lin DF, Luo HL, Tsai MC. Effects of nano-SiO2 and different ash particle sizes on sludge ash-cement mortar. J Environ Manage 2008;88(4):708–14.
- 8. Lin DF, Lin KL, Chang WC, Luo HL, Cai MQ. Improvements of nano-SiO2 on sludge/fly ash mortar. Waste Manage 2008;28(6):1081–7.
- Sobolev K, Flores I, Torres-Martinez LM, Valdez PL, Zarazua E, Cuellar EL. Engineering of SiO2 nanoparticles for optimal performance in nano cementbased materials. In: Bittnar Z, Bartos PJM, Nemecek J, Smilauer V, Zeman J, editors. Nanotechnology in construction: proceedings of the NICOM3 (3rd international symposium on nanotechnology in construction). Prague, Czech Republic; 2009. p. 139–48.
- Qing Y, Zenan Z, Li S, Rongshen C. A comparative study on the pozzolanic activity between nano-SiO2 and silica fume. J Wuhan Univ Technol – Mater Sci Ed 2008;21(3):153–7.

- 11. Sobolev K, Ferrada-Gutiérrez M. How nanotechnology can change the concrete world: part 2. Am Ceram Soc Bull 2005;84(11):16–9.
- 12. Li H, Zhang M-h, Ou J-p. Flexural fatigue performance of concrete containing nanoparticles for pavement. Int J Fatig 2007;29(7):1292–301.
- 13. Li Z, Wang H, He S, Lu Y, Wang M. Investigations on the preparation and mechanical properties of the nano-alumina reinforced cement composite. Mater Lett 2006;60(3):356–9.
- 14. Garboczi EJ, Bentz DP. Modelling of the microstructure and transport properties of concrete. Construct Build Mater 1996;10(5):293–300.
- Chang T-P, Shih J-Y, Yang K-M, Hsiao T-C. Material properties of Portland cement paste with nano-montmorillonite. J Mater Sci 2007; 42(17): 7478–87.
- 16. Kuo W-Y, Huang J-S, Lin C-H. Effects of organo-modified montmorillonite on strengths and permeability of cement mortars. Cem Concr Res 2006;36(5):886–95.
- 17. Lee SJ, Kriven WM. Synthesis and hydration study of Portland cement components prepared by the organic steric entrapment method. Mater Struct 2005;38(1):87–92.
- Nazari A, Riahi Sh, Riahi Sh, Shamekhi SF, Khademno A., Mechanical properties of cement mortar with Al₂O₃ nanoparticles. Journal of American Science, 2010; 6(4): 94-97.
- 19. Nazari A, Riahi Sh, Riahi Sh, Shamekhi SF, Khademno A., The effects of incorporation Fe₂O₃ nanoparticles on tensile and flexural strength of concrete. Journal of American Science, 2010; 6(4): 90-93.
- 20. Nazari A, Riahi Sh, Riahi Sh, Shamekhi SF, Khademno A., Improvement the mechanical properties of the concrete by using TiO₂ nanoparticles. Journal of American Science, 2010; 6(4): 98-101.
- 21. Nazari A, Riahi Sh, Riahi Sh, Shamekhi SF, Khademno A., Embedded TiO₂ nanoparticles mechanical properties monitoring in cementitious composites. Journal of American Science, 2010; 6(4): 86-89.
- 22. Nazari A, Riahi Sh, Riahi Sh, Shamekhi SF, Khademno A., Benefits of Fe₂O₃ nanoparticles in concrete mixing matrix. Journal of American Science, 2010; 6(4): 102-106.
- 23. Nazari A, Riahi Sh, Riahi Sh, Shamekhi SF, Khademno A., Assessment of the effects of the cement paste composite in presence TiO₂ nanoparticles. Journal of American Science, 2010; 6(4): 43-46.
- 24. Nazari A, Riahi Sh, Riahi Sh, Shamekhi SF,

- Khademno A., An investigation on the Strength and workability of cement based concrete performance by using TiO₂ nanoparticles. Journal of American Science, 2010; 6(4): 29-33.
- 25. Nazari A, Riahi Sh, Riahi Sh, Shamekhi SF, Khademno A., Influence of Al₂O₃ nanoparticles on the flexural strength and workability of blended concrete. Journal of American Science, 2010; 6(5): 6-9.
- Li H, Xiao H-g, Yuan J, Ou J. Microstructure of cement mortar with nanoparticles. Compos B Eng 2004;35(2):185–9.
- 27. Chong KP, Garboczi EJ. Smart and designer structural material systems. Prog Struct Mat Eng 2002;4:417–30.
- 28. Gaitero JJ, Campillo I, Guerrero A. Reduction of the calcium leaching rate of cement paste by addition of silica nanoparticles. Cem Concr Res 2008;38(8–9):1112–84.
- Jennings HM, Bullard JW, Thomas JJ, Andrade JE, Chen JJ, Scherer GW. Characterization and modeling of pores and surfaces in cement paste: correlations to processing and properties. J Adv Concr Technol 2008;6(1):5–29.
- Scrivener KL, Kirkpatrick RJ. Innovation in use and research on cementitious material. Cem Concr Res 2008;38(2):128–36.
- 31. Scrivener KL. Nanotechnology and cementitious materials. In: Bittnar Z, Bartos PJM, Nemecek J, Smilauer V, Zeman J, editors. Nanotechnology in construction: proceedings of the NICOM3 (3rd international symposium on nanotechnology in construction). Prague, Czech Republic; 2009. p. 37–42.
- 32. ASTM C150, Standard Specification for Portland Cement, annual book of ASTM standards, ASTM, Philadelphia, PA; 2001.
- 33. Bui DD, Hu J, Stroeven P. Particle size effect on the strength of rice husk ash blended gap-graded Portland cement concrete. Cem Concr Compos 2005; 27(3): 357–366.
- 34. ASTM C293, Standard Test Method for Flexural Strength of Concrete (Using Simple Beam With Center-Point Loading), ASTM, Philadelphia, PA; 2001.
- 35. AI-Khalaf MN, Yousift HA. Use of rice husk ash in concrete. Int J Cem Compos Lightweight Concr 1984; 6(4): 241-248.